Technical sheet:

MRT 2660

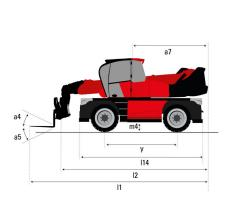
VISION +

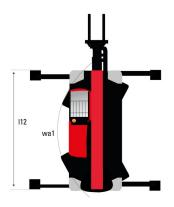


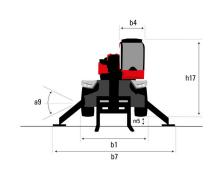


	MRT 2000 - Created on 21 January 2022 at 09:33:11	
Capacities	Metric	
Max. capacity	6000 kg	
Max. lifting height	25.90 m	
Max. outreach	r1 21.70 m	
Weight and dimensions		
Overall width	b1 2.50 m	
Overall height	h17 3.10 m	
Overall cab width	b4 0.96 m	
Ground clearance	m4 0.36 m	
Wheelbase		
	y 3.05 mm a4 12 °	
Tilt-up angle		
Tilt-down angle	a5 112 °	
Turret rotation	360°	
Overall weight	18000 kg	
Forks length / width / section	I / e / s 1200 mm x 100 mm x 60 mm	
Wheels		
Standard tyres	445/65 R22,5	
Drive wheels (front / rear)	2/2	
Steering mode	2 wheel steer, 4 wheel steer, Crab mode	
Stabilisers		
Stabs Type	Telescopic Duplex	
Controls with stabs	Stabs Commands Individual or Simultaneous	
Engine		
Engine brand	Yanmar	
Engine norm	Stage V / Tier 4	
Engine model	4TN107FHT-6SMU1	
I.C. Engine power rating / Power (kW)	156 Hp / 115 kW	
Max. torque / Engine rotation (min)	602 Nm @ 1500 rpm	
Number of cylinders - Capacity of cylinders	4 - 4567 cm ³	
Engine cooling system	Water cooled	
Number of batteries / Battery / Batteries capacity	2 x 12 V / 120 Ah	
Battery starting current	(EN)850 A	
Transmission	(=1,)===	
Transmission type	Hydrostatic with Speedshift	
Gearbox / Number of gears (forward) / Number of gears (reverse)	Speedshift 2 / 2	
Max. travel speed	40 km/h	
Parking brake	Automatic negative parking brake	
Service brake	Oil-immersed multi-discs braking on front & rear a.	
Hydraulics	Off-infillersed finditi-discs braking off front & leaf a.	
•	Lood concing nump	
Hydraulic pump type	Load sensing pump	
Hydraulic flow	185 l/min	
Hydraulic Pressure	350 bar	
Tank capacities		
Engine oil	13	
Hydraulic oil	260	
Fuel tank	270 l	
Diesel Exhaust fluid (AdBlue® type)	241	
Miscellaneous		
Steering wheels (front / rear)	2/2	
Controls	2 Joysticks	
Safety cab homologation	ROPS - FOPS cab (level 2)	
Attachment recognition system (E-Reco)	Standard	

MRT 2660 - Dimensional drawing





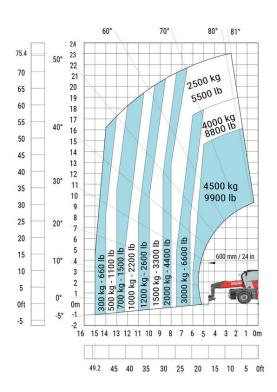


Other data		
Overall length (with forks)	l1	
Length to face of forks	12	
Length of frame	l14	
Wheelbase	у	
Ground clearance	m4	
Counterweight offset (turret at 90°)	a7	
Tilt-up angle	a4	
Tilt-down angle	a5	
Overall length at stabilisers	l12	
External turning radius (over tyres)	Wa1	
Overall width	b1	
Overall width with stabilisers extended	b7	
Overall cab width	b4	
Overall height	h17	
Frame levelling corrector	a9	
Ground clearance under front tires on stabilizers	m5	

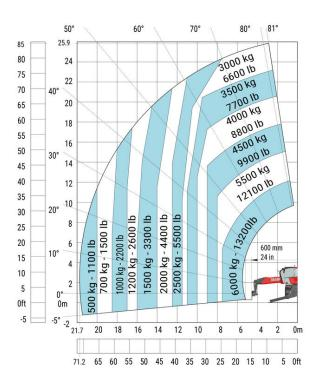
Metric
9.28 m
8.08 m
5.69 m
3.05 mm
0.36 m
3.50 m
12 °
112 °
5.30 m
4.22 m
2.50 m
578 m
0.96 m
3.10 m
+/- 7 °
0.43 m

MRT 2660 - Load chart

Machine on tyres with forks Metric

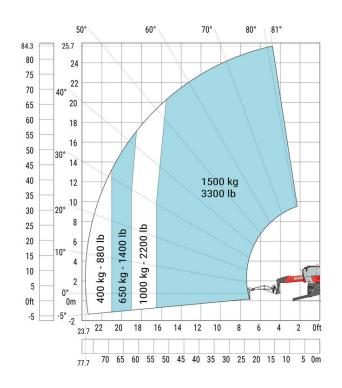


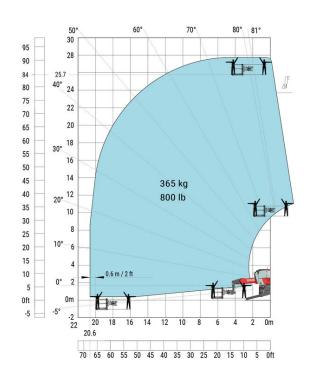
Machine on lowered stabilisers with forks Metric



Machine on lowered stabilisers with 1500 kg jib Metric

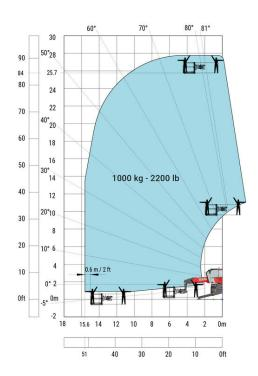
Machine on lowered stabilisers with 365 kg platform Metric

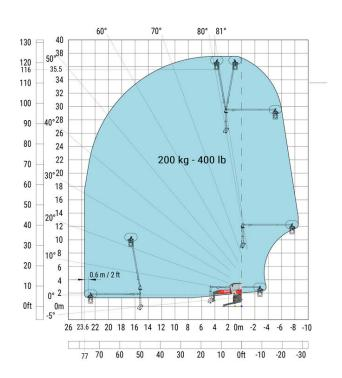




Machine on lowered stabilisers with 1000 kg platform Metric

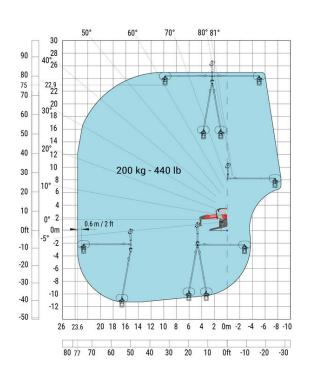
Machine on lowered stabilisers with 3D positive Metric






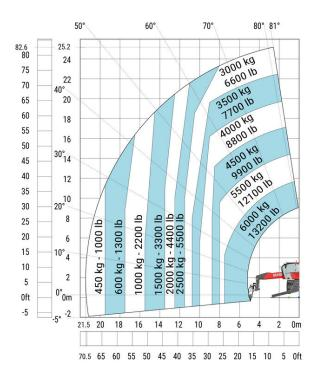
Machine on lowered stabilisers with 3D negative Metric

Machine on lowered stabilisers with hook 6000 kg (Metric)





Machine on lowered stabilisers with winch 6000 kg (Metric)







Siège Social 430 rue de l'Aubinière - 44150 Ancenis Cedex - France Tel: +33(0)2 40 09 10 11 - Fax: +33 (0)2 40 09 10 97 www.manitou.com



This brochure describes versions and configuration options for Manitou products which may be fitted with different equipment. The equipment described in this brochure may be standard, optional or not available depending on version. Manitou reserves the right to change the specifications shown and described at any time and without prior warning. The manufacturer is not liable for the specifications given. For more information, contact your Manitou dealer. Non-contractual document. Product descriptions may differ from actual products. List of specifications is not comprehensive. The logos and visual identity of the company are the property of Manitou and may not be used without authorisation. All rights reserved. The photos and diagrams contained in thisbrochure are provided for information only.

MANITOU BF SA - Limited company with board of directors - Share capital: 39,668,399 euros - 857 802 508 RCS Nantes