Technical sheet:

MRT 3060

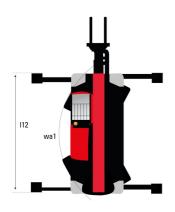
VISION +

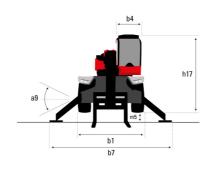


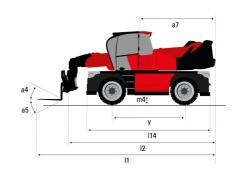


	MRT 3060 Created on 24 March 2023 at 16:02:52
Capacities	Metric
Max. capacity	6000 kg
Max. lifting height	29.90 m
Max. outreach	25.90 m
Veight and dimensions	
Overall length (with forks)	l1 9.14 m
ength to face of forks	12 7.94 m
verall width	b1 2.50 m
verall height	h17 3.10 m
Overall cab width	b4 0.96 m
round clearance	m4 0.38 m
/heelbase	
	y 3.25 m a4 12 °
ilt-up angle	
ilt-down angle	a5 110°
urret rotation (Max.)	360 °
verall weight	21800 kg
orks length / width / section	I / e / s 1200 mm x 100 mm x 60 mm
/heels	
tandard tyres	445/65 R22,5
rive wheels (front / rear)	2/2
teering mode	2 wheel steer, 4 wheel steer, Crab mode
tabilisers	
tabs Type	Telescopic Duplex
ontrols with stabs	Stabs Commands Individual or Simultaneous
ngine	
ngine brand	Yanmar
ngine norm	Stage V / Tier 4
ngine model	4TN107FTT-6SMU1
C. Engine power rating / Power (kW)	173 Hp / 127 kW
lax. torque / Engine rotation (min)	805 Nm @ 1500 rpm
lumber of cylinders - Capacity of cylinders	4 - 4567 cm ³
Electric circuit	
lumber of batteries / Battery	2 x 12 V
lattery starting current	(EN)850 A
ingine/Battery	(211)00071
lattery capacity	120 Ah
ransmission	120 All
	Understatic with Casadakift
ransmission type	Hydrostatic with Speedshift
earbox / Number of gears (forward) / Number of gears (reverse)	Speedshift 2 / 2
lax. travel speed	40 km/h
rawbar pull (Laden)	9200 daN
arking brake	Automatic negative parking brake
Service brake	Oil-immersed multi-discs braking on front & rea axles
Performances	uxics
radeability (laden / unladen)	32.40 % / 41.40 %
ydraulics	32.40 % / 41.40 %
	Veriable displacement nump
ydraulic pump type	Variable displacement pump
ydraulic flow	185 l/min
ydraulic Pressure	350 bar
ank capacities	
ngine oil	13
ydraulic oil	300 1
uel tank	320
iesel Exhaust fluid (AdBlue® type)	241
oise and vibration	
oise at driving position (LpA)	67 dB
nvironmental noise (LwA)	108 dB
ibration to whole hand/arm	< 2.50 m/s²
liscellaneous	
teering wheels (front / rear)	2/2
ontrols	2 Joysticks
Safety cab homologation	Cabin ROPS - FOPS Level 2

MRT 3060 - Dimensional drawing








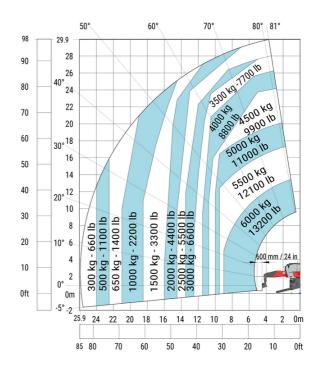
Other data		Metric
Length of frame	114	5.92 m
Wheelbase	у	3.25 m
Ground clearance	m4	0.38 m
Counterweight offset (turret at 90°)	a7	3.45 m
Tilt-up angle	a4	12 °
Tilt-down angle	a5	110 °
Overall length at stabilisers	l12	5.62 m
External turning radius (over tyres)	Wa1	4.63 m
Overall width with stabilisers extended	b7	6.06 m
Overall height	h17	3.10 m
Frame levelling corrector	a9	+/- 7 °
Ground clearance under front tires on stabilizers	m5	0.45 m

MRT 3060 - Load chart

Machine on tyres with forks Metric

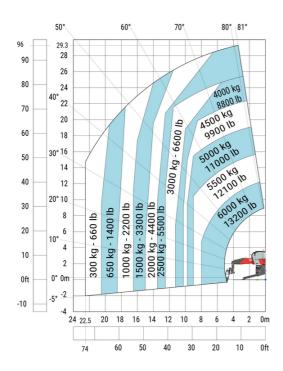


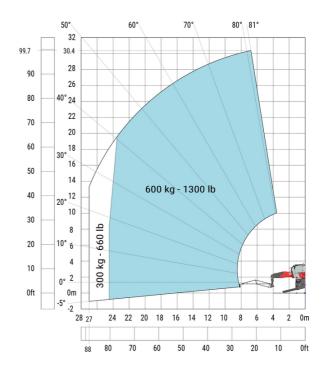
Machine on lowered stabilisers with forks (CAF) Metric



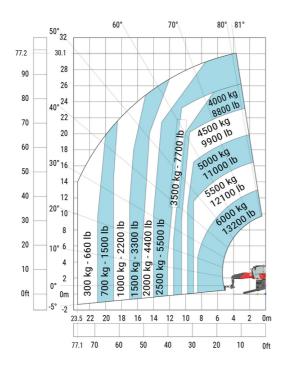
Machine on lowered stabilisers with winch 6000 kg (Metric)

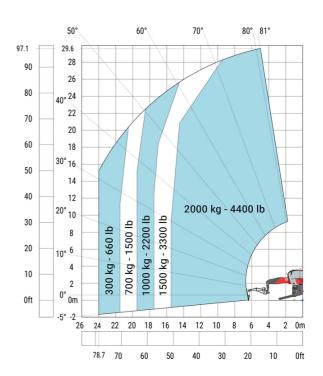
Machine on lowered stabilisers with 600 kg jib (Metric)



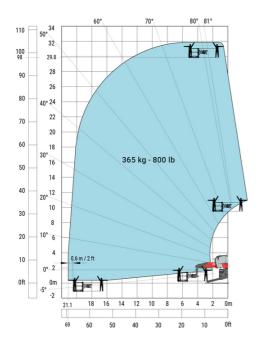


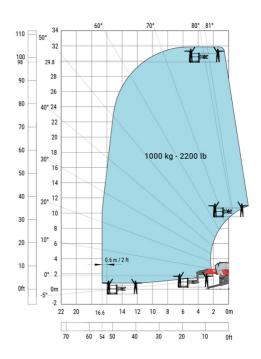
Machine on lowered stabilisers with 6000 kg jib (Metric) Machine on lowered stabilisers with 2000 kg jib with winch (Metric)





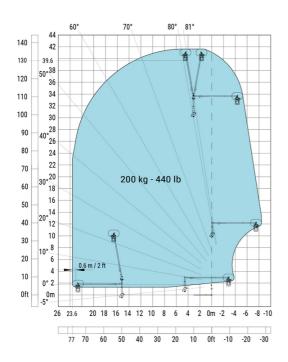
Machine on lowered stabilisers with 365 kg platform Metric Machine on lowered stabilisers with 1000 kg platform Metric

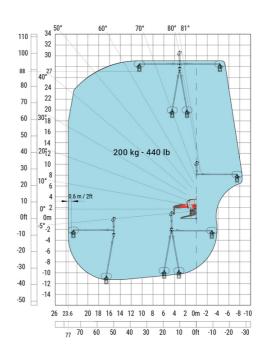




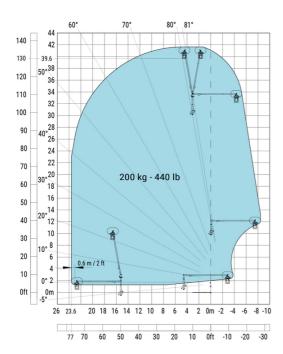
Machine on lowered stabilisers with 3D positive Metric


Machine on lowered stabilisers with 3D negative Metric





Machine on lowered stabilisers with 3D positive / negative Metric







Head Office

B.P. 249 - 430 rue de l'Aubinière 44150 Ancenis Cedex - France Tel: +33 (0)2 40 09 10 11 - Fax: +33 (0)2 40 09 10 97 www.manitou.com



This publication provides a description of the configuration versions and options for Manitou products, which may differ for equipment. The equipment presented in this brochure may be part of a series, as an option, or it may not be available, depending on the versions. Manitou reserves the right, at any time and without notice, to amend the specifications described and represented. The specifications provided do not bind the manufacturer. For more details, please contact your Manitou agent. This is not a contractually binding document. The presentation of the products is not contractually binding. List of specifications non-exhaustive. The logos as well as the visual identity of the company are owned by Manitou and cannot be used without authorisation. All rights reserved. The photos and diagrams contained in this brochure are only provided for consultation and information purposes.

MANITOU BF SA - Limited company with board of directors - Share capital: 39,668,399 euros - 857 802 508 RCS Nantes